

IT RACK SOLUTIONS

Solution Highlights

- 4U ~ 54U Height Cabinet
- 60kg ~ 2,000kg Static Loading
- Perforated Door
- Modular Design
- Fully Integrated with Cabling Solutions
- Customization





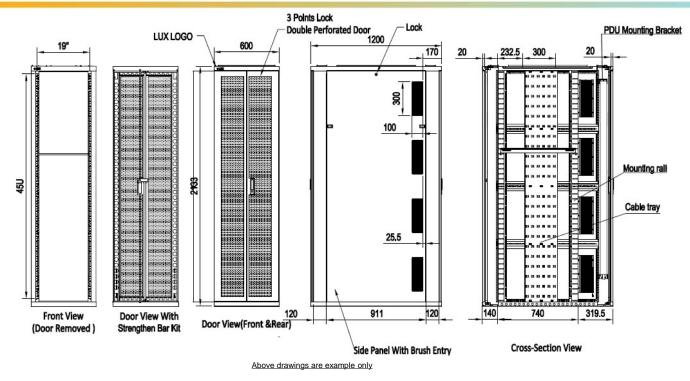
We offer a comprehensive range of cabinets, racks, enclosures, cold aisle containment and cable management solutions for Datacom & Telecom. Our high quality products and applications address challenge of cable management, cooling, energy saving, space utilization and scalability.

We realize that every project is unique, therefore we provide cabinets & racks customization and advisory services for optimizing the overall utilities.



DS-ITR-20190314





IT RACK

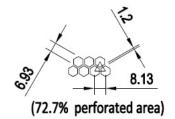
All are compatible with 19" EIA/ECA-310 standard and available in several of dimensions and static loadings. Over 70% ventilation rate of perforated doors for optimizing air flow and improve the cooling efficiency as standard offer. 80% ventilation rate of perforated doors are also available.

IT racks are made of cold steel or aluminum with supreme black (or other colour) powder coating for protection from scratch and rust.

All IT racks are providing flexibility and scalability for future integration with cable basket, fiber raceway and aisle solutions.

FEATURES

- · Available in Floor Stand and Wall Mount
- Floor Stand: 12U, 15U, 19U, 21U, 22U, 32U, 37U, 42U, 45U, 47U, 48U, 50U, 52U, 54U and other tailor made
- Wall Mount: 2U, 4U, 9U, 12U, 16U and other tailor made
- · Available in co-location racks
- 19" EIA/ECA-310 Standard
- Standard with over 70% Ventilation rate of Perforated Doors. Option with higher perforated rate
- Modular Design
- Fully Integrated with Cabling and Cable Management Solutions
- Customization



oserved.

DS-ITR-20190314



SPECIFICATIONS

Products: Floor stand cabinets

12U, 15U, 19U, 21U, 22U, 32U, 37U, 42U, 45U, 47U, 48U, 50U, 52U, 54U height / 800kg,

1200kg,1600kg and 2,000kg static loading

Wall mount cabinets

2U, 4U, 9U, 12U and 16U height / 60kg static loading

Available in other height

Color: Black power coating / Or other colours

SPCC with multi-folded (standard) Frameworks:

Front, Rear & Side Supporting Channel: SPCC (standard)

Front & Rear 19" Mounting Channel: Adjustable front & rear vertical channels with U marking

Available in tool less adjustable design

Front Door: SPCC

72.7 % Perforation rated with hexangular hole

3 points handle key lock Single or Double Door * available in front glass door

Rear Door:

72.7 % Perforation rated with hexangular hole

3 points handle key lock Single or Double Door * available in rear glass door

SPCC Side Door:

Quick release lockable side panel

Option with keylock

SPCC Top Panel:

Cable entry with various size and with blank plate to seal the cable entry

Available with roof mount fan units

Bottom Panel: SPCC

Cable entry with various size and with blank plate to seal the cable entry

Others: Castor & leveling feet x 4pcs

Earthing kit x 1set

M6 fixing screws & nuts x 50pcs



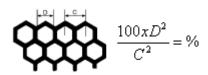


ACCESSORIES

PDUs, Shelves, Cable Management, and Air Flow Management



PERFORATED DOOR CALCULATION



For example:

Hole Diameter (D) = 6.93

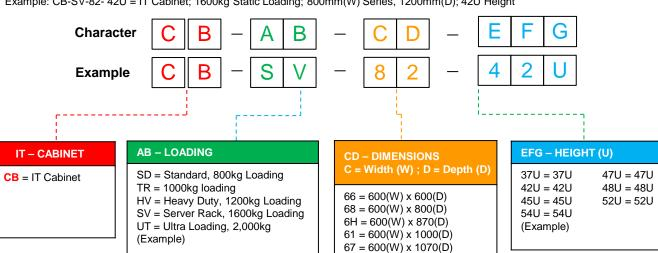
Center (C) = 8.13

Open Area (OA) = 72.65% Perforated

Remark: All perforated doors are standard in 72.65% perforated. Unless specify for over 80% perforated solutions.

ORDERING PART NUMBER

Example: CB-SV-82- 42U = IT Cabinet; 1600kg Static Loading; 800mm(W) Series, 1200mm(D); 42U Height



Please contact us for other configuration and customization

Tel: +852-3618 9188

All information and specifications are subject to change without notice.

(Example)

 $6A = 600(W) \times 1100(D)$ $62 = 600(W) \times 1200(D)$

600(W), 700(W) and 800(W) are available